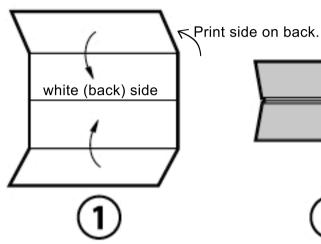
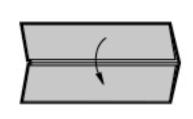
## **Paper Wallet Folding Instructions**

www.instructables.com/id/Instructables-Paper-Wallet-Hacked-2-ways/

White side = non-printed side grey side = printed side

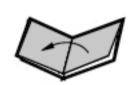


Fold along line A and B so the edges of the paper meet at C (print side out)



(2)

Fold inward along line C

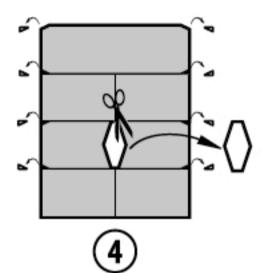


(3)

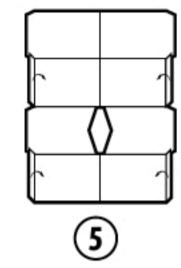
Fold inward along line D



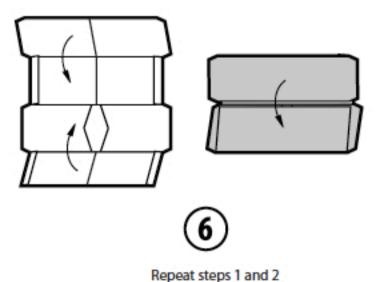
THE WORLD'S BIGGEST SHOW & TELL



Unfold everything, and cut along the dashed lines, including the hole in the center

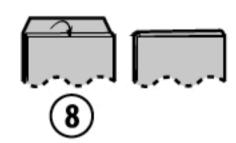


Fold tabs 2, 4, 6 & 8 to the non-printed side.

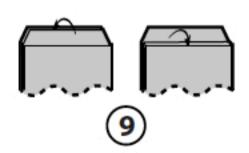


7

Tuck tab 1 into the opening between tabs 3 and 4



Tuck tab 3 into the opening between tabs 1 and 2



Repeat the process on the other side by tucking tab 5 between tabs 7 and 8, and tab 7 between tabs 5 and 6